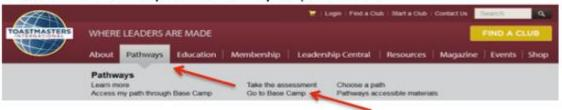


Accessing Pathways

- If necessary, create a login and password at https://www.toastmasters.org/
- Select Go to Base Camp from the Pathways drop-down menu



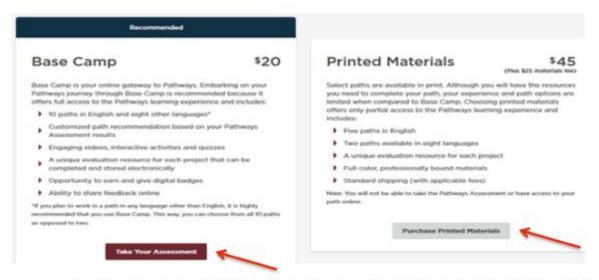
Choose Your Path

Click on Continue to Path Selection in the left-hand box



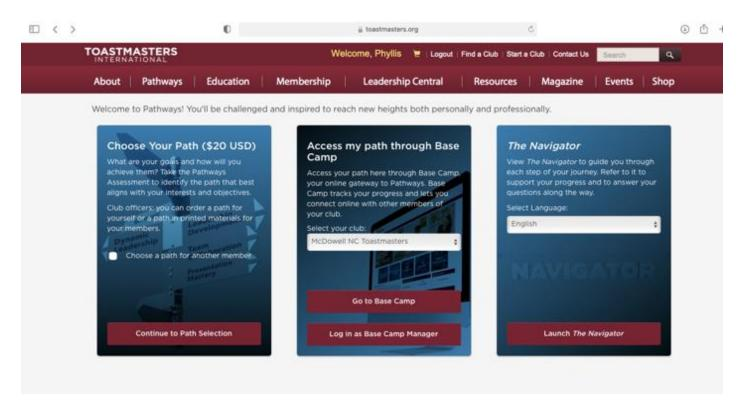
Welcome to Pathways screen

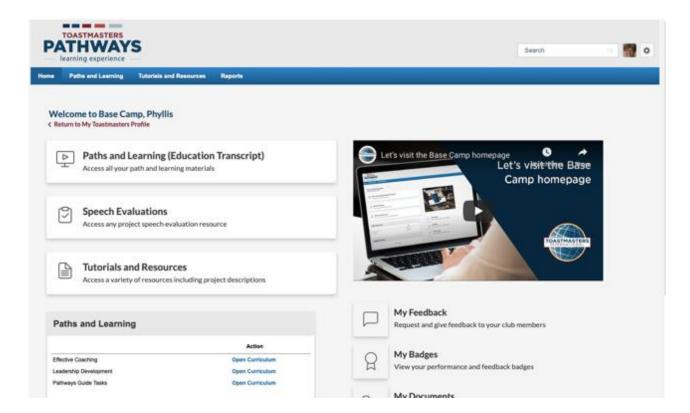
- Select ONE of the following two options:
 - Click on Take Your Assessment to select an on-line path (recommended)
 - Click on Purchase Printed Materials to buy printed manuals



- The new-member fee you paid to join Toastmasters pays for your path, but the printed materials will still require an extra fee.
- Pathways will recommend three paths when you complete the assessment, but you may select any path.
- If you change your mind you may change paths once, for free, within 30 days of your initial purchase.

Access Your Path—Choose "Go to Base Camp" in center tile





- Paths and Learning (Education Transcript) will get you to your curriculum and the learning material in your Path, beginning with Level One
- Click on **Speech Evaluations** to access Evaluation Resources (forms) for various projects. These forms are also available inside each project.
- Click on Tutorials and Resources to access videos explaining how to accomplish various tasks in Pathways.

Launch Your First Project - The Ice Breaker

Click on the Open Curriculum button for your path from your transcript.



 Click on the Activate button to enable the Ice Breaker project, then on the Launch button to open it in a new window.



• The window may need to be resized to display the "forward" and "reverse" navigation arrows on the left and right sides of the slides.



Complete Your Ice Breaker

 Open the Select to move to another section drop-down at the bottom of the project, then select Assess Your Skills - After.



- Complete the assessment, then click on **Submit** to mark the Ice Breaker project complete and activate the other Level 1 projects. You will probably need to scroll down in the results comparison window to see this button.
- Note: Do not do this step until after you've presented your speech and received your evaluation.

Note: Use the following link to provide feedback on these procedures:

http://d37toastmasters.org/contact-us/

This resource was modified 12/6/2020 by Phyllis Kombol, DTM (Phyllis.kombol@gmail.com)